

Clean the surface. The entire surface should be scrubbed with detergent and water. Extremely dirty areas should be spot-cleaned. If oil or grease is present, a specialty cleaner may be needed. f mildew is present, a solution of one part bleach and four parts water will remove it.

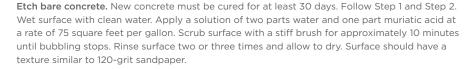


Rinse surface thoroughly after cleaning. The entire area must be free of oil, grease, dirt, detergent, and other contaminators in order for the paint to properly adhere to the surface.



Remove or dull existing paint. On previously painted floors, remove all peeled or cracked paint prior to painting. Dull glossy painted surfaces by sanding, and remove sanding dust for better





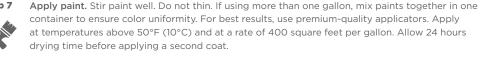


Repair damaged surface. Use appropriate patching compound to repair cracked or deteriorated areas.



Allow surface to dry. Tape a  $2' \times 2'$  sheet of plastic on the bare surface, sealing all the edges. After 48 hours, if moisture, discoloration, or condensation is found under the plastic, locate the source of moisture and correct it before painting.





## WithSTAND® PORCH & FLOOR ENAMELS

WithSTAND\* Porch & Floor Enamels are high-quality, durable, and scuff-resistant, plus they resist peeling and chipping. They are the perfect choice for your floors, porches, stairs, patios, wood and concrete.



## 100% ACRYLIC EGGSHELL

- Durable, scuff-resistant enamel
- Excellent adhesion; resists peeling and chipping
- Outstanding gloss and color retention
- Easy to apply; self-leveling
- Fast-drying walk on in 24 hours
- Available in hundreds of custom-tinted colors



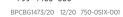
## ALKYD HIGH GLOSS

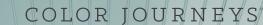
- Dries to a smooth, durable glossy finish
- Abrasion-resistant
- Especially durable for interior and exterior heavy-traffic areas
- Superior adhesion; resists peeling and chipping
- Easy to apply; self-leveling
- Available in hundreds of custom-tinted colors











COLOR DIRECTIONS

PORCH & FLOOR





CUSTOM COLORS

Enduring. Beautiful.

A charming "blue sky" porch ceiling is beautifully anchored by a dark grey floor.

## READY-TO-GO COLORS Latex Alkyd Latex Alkyd Eggshell Gloss Light Gray\* Stone\*

Neutrals with strong undertones bring gentle color to outdoor living spaces.

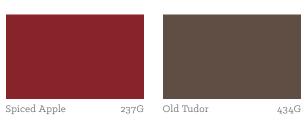


319B Suede










**COLOR NOTE** | Layered grays make a welcoming

statement.







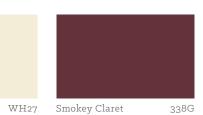








Aquadulce








315C

408F Falkland



Classic Ivory





























429D

330E Cliffside